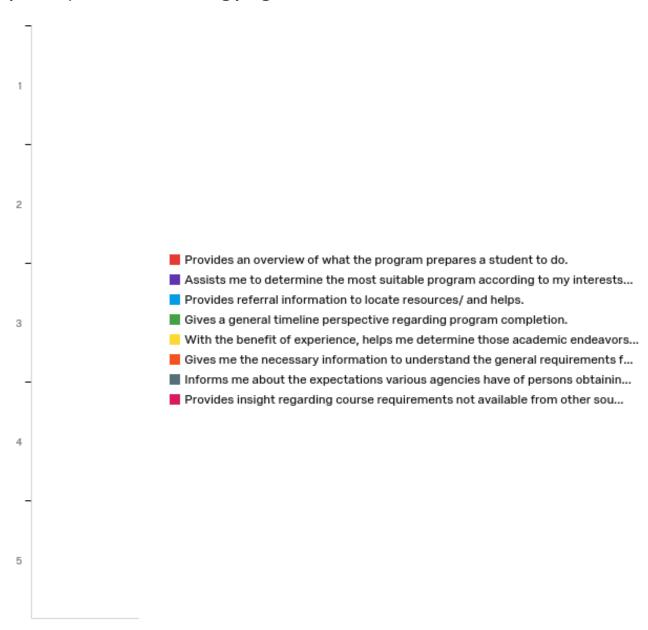
Default Report

Counseling Exit Survey for Graduates

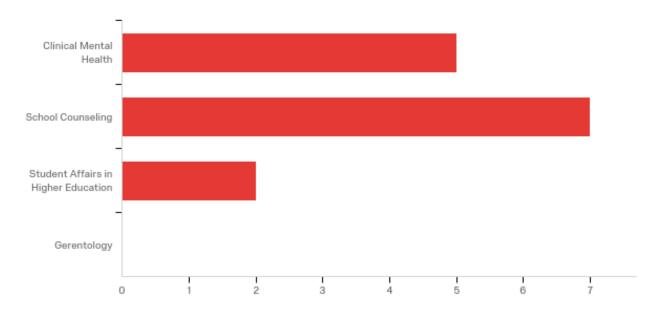
July 13th 2017, 1:46 pm MDT

1. - Please rate the following statements between (1 = No Importance and 5 = Highly Important) about the following program information:



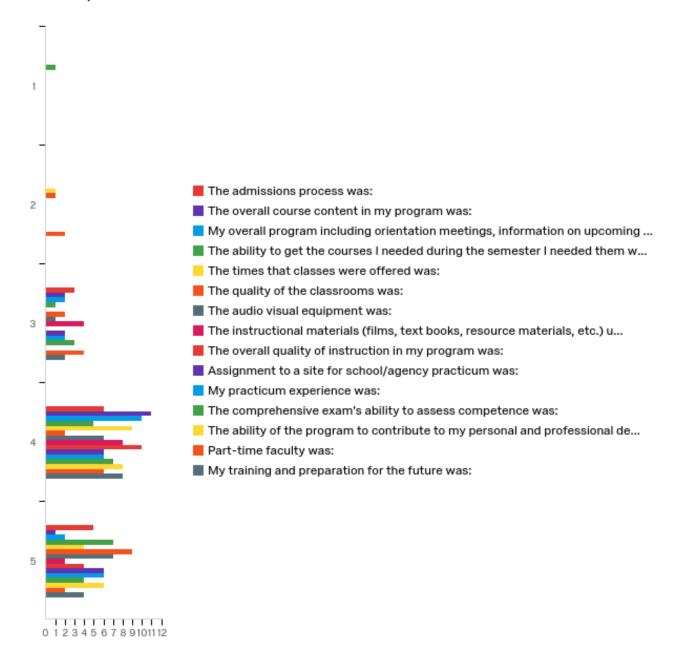
#	Question	1		2		3		4		5	
1	Provides an overview of what the program prepares a student to do.	0.00%	0	0.00%	0	5.56%	1	6.67%	3	22.22%	10
2	Assists me to determine the most suitable program according to my interests.	0.00%	0	50.00%	2	22.22%	4	11.11%	5	6.67%	3
3	Provides referral information to locate resources/ and helps.	0.00%	0	25.00%	1	16.67%	3	15.56%	7	6.67%	3
4	Gives a general timeline perspective regarding program completion.	0.00%	0	0.00%	0	5.56%	1	6.67%	3	22.22%	10
5	With the benefit of experience, helps me determine those academic endeavors and work/volunteer experiences which will benefit me the most.	0.00%	0	0.00%	0	22.22%	4	15.56%	7	6.67%	3
6	Gives me the necessary information to understand the general requirements from admission to graduation.	0.00%	0	0.00%	0	5.56%	1	13.33%	6	15.56%	7
7	Informs me about the expectations various agencies have of persons obtaining the training I am considering.	0.00%	0	25.00%	1	5.56%	1	15.56%	7	11.11%	5
8	Provides insight regarding course requirements not available from other sources (e.g., College Catalog, etc.).	0.00%	0	0.00%	0	16.67%	3	15.56%	7	8.89%	4
	Total	Total	0	Total	4	Total	18	Total	45	Total	45

2. - Q2. Area of Specialization:



#	Answer	%	Count
1	Clinical Mental Health	35.71%	5
2	School Counseling	50.00%	7
3	Student Affairs in Higher Education	14.29%	2
4	Gerentology	0.00%	0
	Total	100%	14

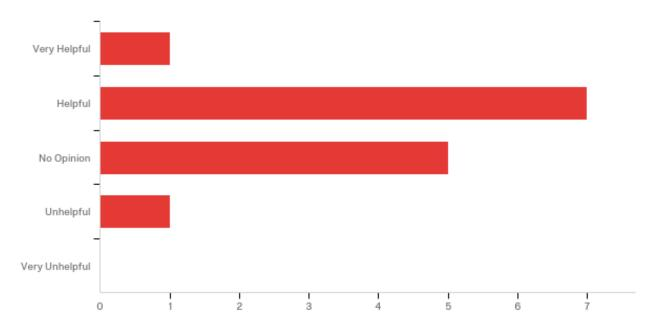
3. - Rate the following Questions about the counseling program between (1= Poor and 5 = Excellent):



#	Question	1		2		3		4		5	
1	The admissions process was:	0.00%	0	0.00%	0	10.71%	3	5.56%	6	7.25%	5
2	The overall course content in my program was:	0.00%	0	0.00%	0	7.14%	2	10.19%	11	1.45%	1
3	My overall program including orientation meetings, information on upcoming training/seminar	0.00%	0	0.00%	0	7.14%	2	9.26%	10	2.90%	2

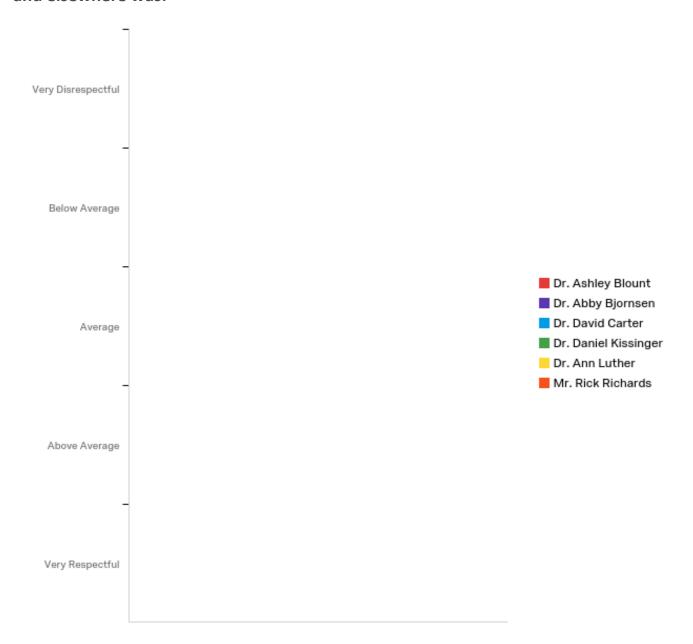
	opportunities, social activities, etc., was:										
4	The ability to get the courses I needed during the semester I needed them was:	100.00%	1	0.00%	0	3.57%	1	4.63%	5	10.14%	7
5	The times that classes were offered was:	0.00%	0	25.00%	1	0.00%	0	8.33%	9	5.80%	4
6	The quality of the classrooms was:	0.00%	0	25.00%	1	7.14%	2	1.85%	2	13.04%	9
7	The audio visual equipment was:	0.00%	0	0.00%	0	3.57%	1	5.56%	6	10.14%	7
8	The instructional materials (films, text books, resource materials, etc.) used in the program are:	0.00%	0	0.00%	0	14.29%	4	7.41%	8	2.90%	2
9	The overall quality of instruction in my program was:	0.00%	0	0.00%	0	0.00%	0	9.26%	10	5.80%	4
10	Assignment to a site for school/agency practicum was:	0.00%	0	0.00%	0	7.14%	2	5.56%	6	8.70%	6
11	My practicum experience was:	0.00%	0	0.00%	0	7.14%	2	5.56%	6	8.70%	6
12	The comprehensive exam's ability to assess competence was:	0.00%	0	0.00%	0	10.71%	3	6.48%	7	5.80%	4
13	The ability of the program to contribute to my personal and professional development was:	0.00%	0	0.00%	0	0.00%	0	7.41%	8	8.70%	6
14	Part-time faculty was:	0.00%	0	50.00%	2	14.29%	4	5.56%	6	2.90%	2
15	My training and preparation for the future was:	0.00%	0	0.00%	0	7.14%	2	7.41%	8	5.80%	4
	Total	Total	1	Total	4	Total	28	Total	108	Total	69

4. - The Department secretary was:



#	Answer	%	Count
1	Very Helpful	7.14%	1
2	Helpful	50.00%	7
3	No Opinion	35.71%	5
4	Unhelpful	7.14%	1
5	Very Unhelpful	0.00%	0
	Total	100%	14

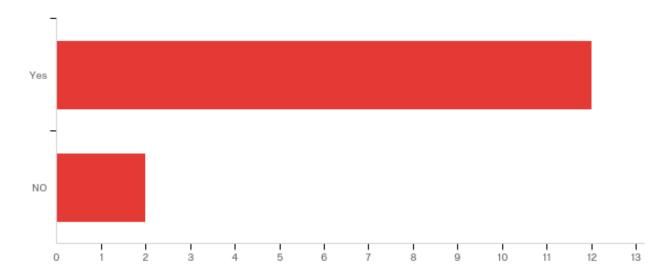
5. - The attitudes and behaviors of faculty in the classroom, during advising, in meetings and elsewhere was:



#	Question	Very Disrespectful		Below Average		Average		Above Average		Very Respectful	
1	Dr. Ashley Blount	0.00%	0	0.00%	0	25.00%	2	3.70%	1	17.24%	5
2	Dr. Abby Bjornsen	0.00%	0	0.00%	0	12.50%	1	11.11%	3	31.03%	9
3	Dr. David Carter	0.00%	0	0.00%	0	12.50%	1	14.81%	4	3.45%	1
4	Dr. Daniel Kissinger	0.00%	0	0.00%	0	12.50%	1	14.81%	4	17.24%	5

5	Dr. Ann Luther	0.00%	0	0.00%	0	12.50%	1	22.22%	6	20.69%	6
6	Mr. Rick Richards	0.00%	0	0.00%	0	25.00%	2	33.33%	9	10.34%	3
	Total	Total	0	Total	0	Total	8	Total	27	Total	29
		ı						1			

6. - I am currently employed:



#	Answer	%	Count
1	Yes	85.71%	12
2	NO	14.29%	2
	Total	100%	14

7. - Please provide email that we can reach you at to stay in contact with the department moving forward: (This will not be used for spam or promotions)

Please provide email that we can reach you at to stay in contact with the d...

jill.gross@blairschools.org

SOverton317@yahoo.com

dhaydenparra@gmail.com

Brad.bolton37th@yahoo.com

kari.mettenbrink@gmail.com

randi_mckenzie@hotmail.com

ellenmstoll@gmail.com

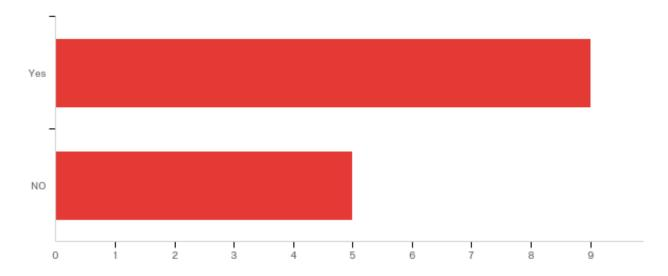
hoesercarrie@gmail.com

elizabeth.chalenburg@stmonicas.com

bbrown@sadexsc.com

stephanie.gana@yahoo.com

8. - Would you like to remain a part of the department listserv?



#	Answer	%	Count
1	Yes	64.29%	9
2	NO	35.71%	5
	Total	100%	14