

502,770

total population age 18 and under

15.9% +

age 18 and under were in poverty in the five core metro counties 15.2% age 18 and under were in poverty in the state's other 88 counties

31.4%

age 18 and under that are nonwhite

SCHOOL DISTRICTS

244 school districts323,391 students23,767 teachers35,621 certified staff

EDUCATIONAL SERVICE UNITS

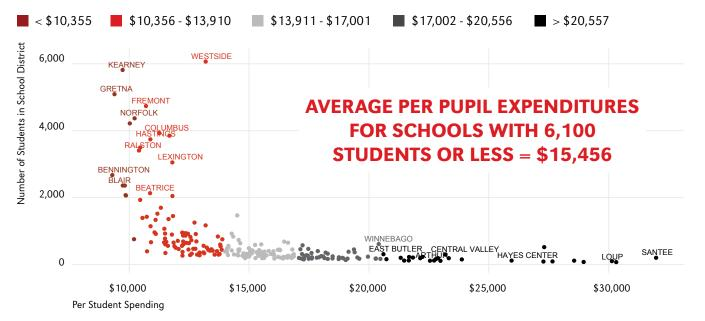
17 ESUs94 teachers468 certified staff

THE AVERAGE SPENDING FOR THE 7 LARGEST SCHOOL DISTRICTS IN NEBRASKA IS \$10,241.67

SCHOOL DISTRICT	NUMBER OF STUDENTS	SPENDING PER STUDENT
Elkhorn Public	9,347	\$9,297
Bellevue Public	9,801	\$10,676
Grand Island Public	9,897	\$10,457
Papillion La Vista Community	12,018	\$9,644
Millard Public	24,018	\$9,453
Lincoln Public	41,737	\$10,777
Omaha Public	52,836	\$12,644

SMALLER SCHOOL DISTRICTS HAVE HIGHER SPENDING PER PUPIL

SCHOOL DISTRICT PER PUPIL SPENDING FOR NEBRASKA SCHOOL DISTRICTS UNDER 6,100 STUDENTS

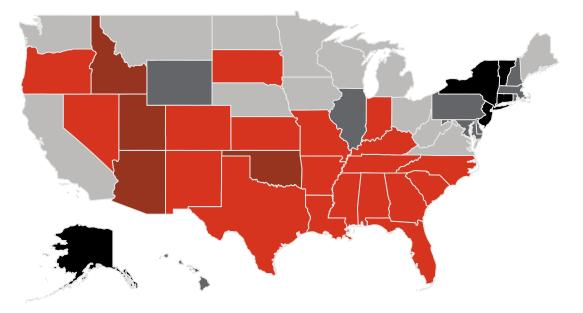




NEBRASKA PER PUPIL SPENDING IS NEAR THE NATIONAL AVERAGE OF \$12,520

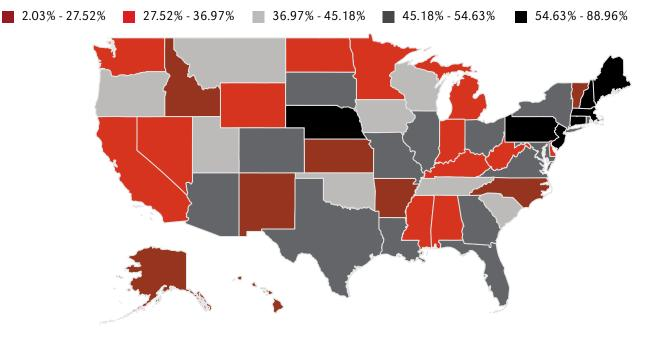
2017 AVERAGE PER PUPIL EXPENDITURE

📕 \$7,178 - \$8,388 📕 \$8,389 - \$11,268 📕 \$11,269 - \$13,772 📕 \$13,773 - \$16,652 📕 \$16,653 - \$23,090



56% OF NEBRASKA'S SCHOOLS FUNDING COMES FROM PROPERTY TAXES

PERCENTAGE OF TOTAL FUNDING THAT COMES FROM LOCAL RESOURCES



Sources: 2018 Population Estimates, U.S. Census Bureau; 2013-2017 American Community Survey, U.S. Census Bureau; 2019 Nebraska Department of Education, Statistics and Facts About Nebraska Schools 2017-2018; 2018-2018 Nebraska Department of Education, Education Directory Search; 2007 Educational Service Unit Act, Nebraska Revised Statutes § 79-1201 through 79-1249; 2012 Nebraska ESU Coordinating Council, Nebraska ESUs; 2019 Nebraska Department of Education, Statistics and Facts About Nebraska Schools 2017-2018; Nebraska Department of Education, AFR by School District 2017-2018; 2017 U.S. Census Bureau, Summary Tables Public Elementary-Secondary Education Finances: Fiscal Year 2017, Table 5 Percentage Distribution of Public Elementary-Secondary School System Revenue by Source and State: Fiscal Year 2017.



The University of Nebraska does not discriminate based on race, color, ethnicity, national origin, sex, pregnancy, sexual orientation, gender identity, religion, disability, age, genetic information, veteran status, marital status, and/or political affiliation in its programs, activities, or employment.

