

Parking & Transit Update



August 2017



- 1. GUIDING PRINCIPLES & PARKING ADVISORY COMMITTEE
- 2. PARKING STALL INVENTORY & ANTICIPATED CHANGES
- 3. PARKING UTILIZATION
- 4. PARKING ADEQUACY
- 5. PARKING RATES
- 6. REMOTE PARKING PLAN FOR 2017-18 ACADEMIC YEAR
- 7. TRANSIT OPTIONS



- **1. GUIDING PRINCIPLES & PARKING ADVISORY COMMITTEE**
- 2. PARKING STALL INVENTORY & ANTICIPATED CHANGES
- 3. PARKING UTILIZATION
- 4. PARKING ADEQUACY
- 5. PARKING RATES
- 6. REMOTE PARKING PLAN FOR 2017-18 ACADEMIC YEAR
- 7. TRANSIT OPTIONS



GUIDING PRINCIPLES

- Adequate parking stalls as evidenced by a low parking ratio
- Community visitor access
- Pedestrian & motorist safety
- Reduce cars on campus:
 - Carpooling
 - Mass transit
 - Bike & motorcycle
 - Remote parking
- Best practices in Parking Department operations
- Plan and anticipate parking/transportation needs, including:
 - Campus growth
 - Class scheduling
 - Impact of online courses
 - Student housing
- Oversight by Campus Parking Advisory Committee



UNO PARKING ADVISORY COMMITTEE

Faculty:

Angela Eikenberry, Bobby Vasques, English Steven Torres,

<u>Staff:</u>

Kim Harter, NBDC Michael Skocz, Facilities Samantha VanLandingham, Athletics

Student:

Mikayla Brohman TBA TBA

Ex-officio:

Stan Schleifer, Director of Support Services Vanessa Rath, Manager of Parking Operations



- 1. GUIDING PRINCIPLES & PARKING ADVISORY COMMITTEE
- **2.** PARKING STALL INVENTORY & ANTICIPATED CHANGES
- 3. PARKING UTILIZATION
- 4. PARKING ADEQUACY
- 5. PARKING RATES
- 6. REMOTE PARKING PLAN FOR 2017-18 ACADEMIC YEAR
- 7. TRANSIT OPTIONS

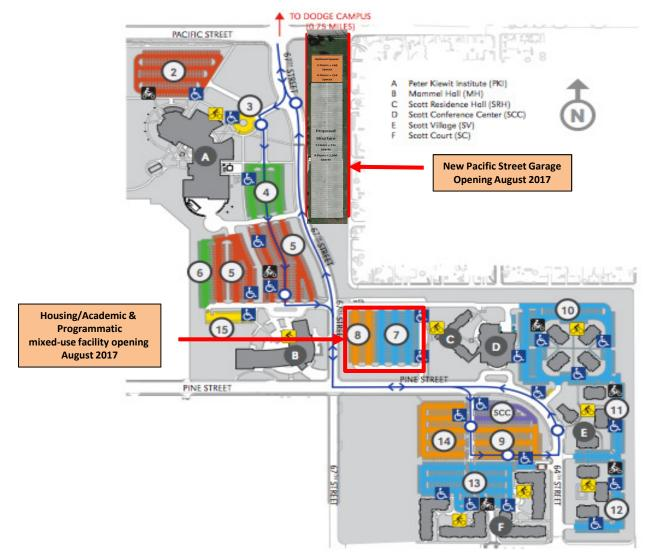


Parking Stall Inventory				
	Spring 2015	2015-16 Academic Year	2016-17 Academic Year	2017-18 Academic Year
DODGE CAMPUS				
On campus	4,161	4,109	4,135	4,045
Off campus	<u>1,454</u>	<u>454</u>	<u>454</u>	<u>454</u>
Subtotal – Dodge Campus	5,615	4,563	4,589	4,499
SCOTT CAMPUS				
On campus	2,478	2,158	2,158	3,477
Off campus	<u>103</u>	<u>103</u>	<u>103</u>	<u>157</u>
Subtotal – Scott Campus	2,581	2,261	2,261	3,634
CENTER CAMPUS	<u>211</u>	<u>882</u>	<u>882</u>	<u>882</u>
	and a second and an			

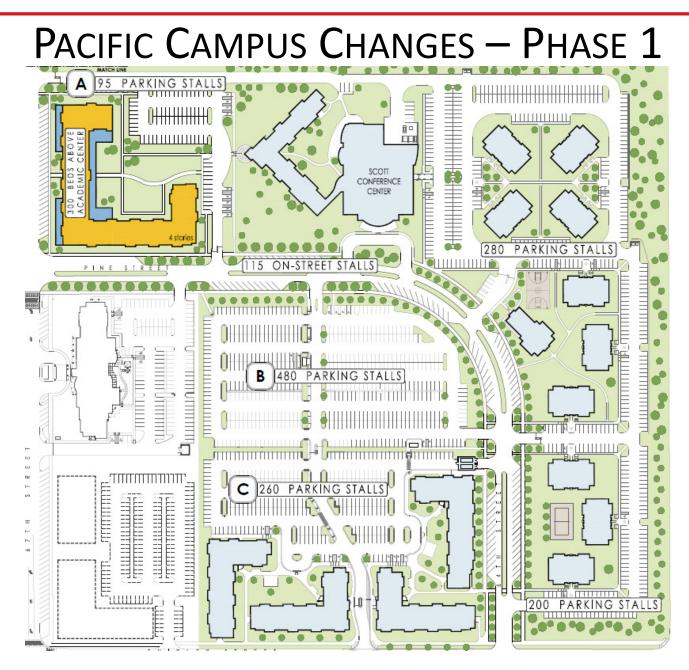
TOTAL <u>8,400</u>	<u>5 7,706</u>	<u>7,732</u>	<u>9,015</u>
Explanation of changes	 - 52 (MBSC Renovation) - 1,000 at Crossroads 	+ 26 (MBSC Renovation)	 - 90 (Strauss Renovation) + 1,224 at Scott (structure)
	+671 at Center Campus - 320 at Pacific (Lots 7 & 8)		+54 street stalls



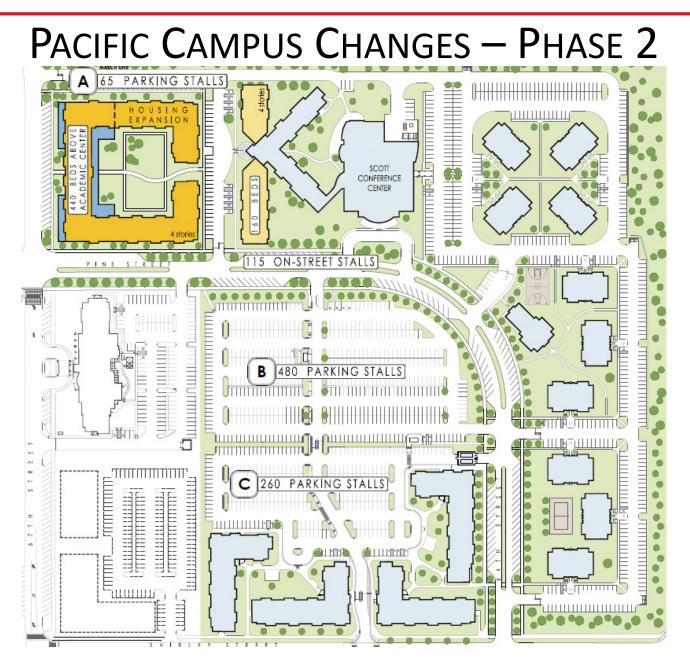
SCOTT CAMPUS CHANGES













- 1. GUIDING PRINCIPLES & PARKING ADVISORY COMMITTEE
- 2. PARKING STALL INVENTORY & ANTICIPATED CHANGES
- **3. PARKING UTILIZATION**
- 4. PARKING ADEQUACY
- 5. PARKING RATES
- 6. REMOTE PARKING PLAN FOR 2017-18 ACADEMIC YEAR
- 7. TRANSIT OPTIONS



PARKING UTILIZATION

Average Available Parking Spaces at ANY time		
Pacific Street Parking Garage	400	
Lot 26 – Center Campus	<u>359</u>	
Total	759	

Note: The Pacific Street Garage will house both Scott Residents. Will also have approx. 700 stalls available for faculty/staff, students and visitors to use annually, by semester or daily.



- 1. GUIDING PRINCIPLES & PARKING ADVISORY COMMITTEE
- 2. PARKING STALL INVENTORY & ANTICIPATED CHANGES
- 3. PARKING UTILIZATION
- 4. PARKING ADEQUACY
- 5. PARKING RATES
- 6. REMOTE PARKING PLAN FOR 2017-18 ACADEMIC YEAR
- 7. TRANSIT OPTIONS



PARKING ADEQUACY – ALL STALLS

	Faculty & Staff	Students	TOTAL	
People	2,132	15,627	17,759	
Parking Stalls (all stalls)			<u>9,015</u>	
Parking Adequacy Ratio (PAR)			1.96	
National average is 2.8 per the ENO Foundation for Transportation, Inc.				

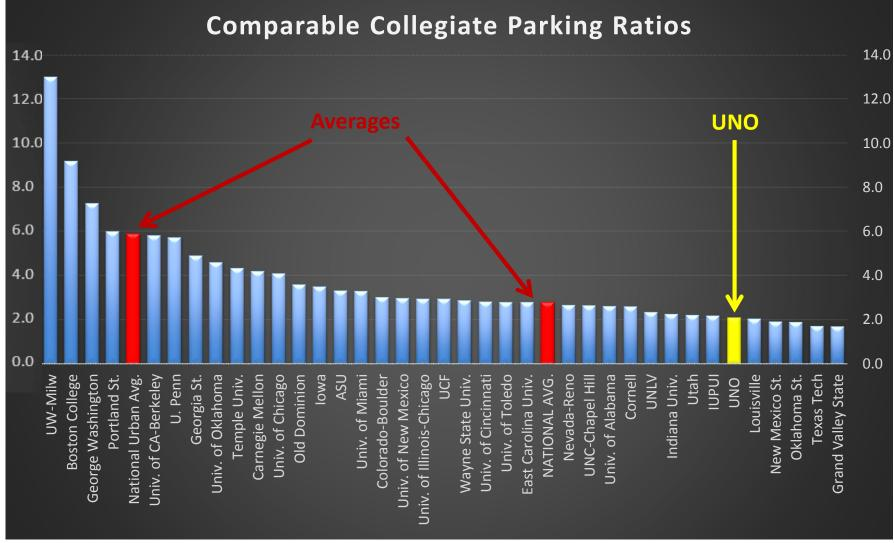


PARKING ADEQUACY – UNO STALLS ONLY

	Faculty & Staff	Students	TOTAL
People	2,132	15,627	17,759
Parking Stalls (excluding public & stre	eet)		8,445
Parking Adequacy Ratio (PAR)			2.1
National average is 2.8 per the ENO Foundation for Transportation, Inc.			



PARKING ADEQUACY – COMPARISON TO OTHERS



Source: ENO Foundation for Transportation, Inc.



- 1. GUIDING PRINCIPLES & PARKING ADVISORY COMMITTEE
- 2. PARKING STALL INVENTORY & ANTICIPATED CHANGES
- 3. PARKING UTILIZATION
- 4. PARKING ADEQUACY
- 5. PARKING RATES
- 6. REMOTE PARKING PLAN FOR 2017-18 ACADEMIC YEAR
- 7. TRANSIT OPTIONS



ANNUAL PARKING PERMIT RATES (2017-18)

		All-day	Night only (after 2:30pm)
	Surface Permit	\$285	\$ 142.50
Student	West Garage Permit	\$265	\$132.50
Student	East Garage Permit	\$280	\$140
Pacific St. Garage Permit		\$265	\$132.50
	Surface Permit	\$385	\$192.50
F 1. /	West Garage Permit	\$340	\$170
Faculty/ Staff East Garage Permit		\$355	\$177.50
o can	Pacific St. Garage Permit	\$340	\$170
	Reserved Parking Permit	\$660-\$900	



PARKING PERMIT RATE COMPARISON – BOR PEERS

	Student	Faculty/Staff	Reserved
UNO	\$265 - \$285	\$340 - \$385	\$660-\$900
University of North Carolina - Charlotte	\$560	\$560	n/a
University of Texas at San Antonio	\$155 - \$805	\$185 - \$805	\$805
Portland State	\$1,000 - \$1,134	\$1,368 - \$1,992	\$2,664
University of Northern Iowa	\$60 - \$86	\$165 - \$435	n/a
Cleveland State	\$180 - \$237	\$799 - \$992	n/a
Wichita State	\$150	\$20 - \$156	\$650
University of Missouri – St. Louis	\$576	\$744	n/a
University of Colorado at Denver	\$432 – \$900	\$684	\$900
Northern Illinois University	\$120	\$150	\$945
University of Arkansas - Little Rock	Included in fees	\$0	\$165
Peer Average	\$417	\$595	\$987
UNO's highest rates, compared to the average of the other institutions, are:	35% Lower	36% Lower	21% Lower



PARKING PERMIT RATE COMPARISON - OTHER

	Student	Faculty/Staff	Reserved
UNO	\$265 - \$285	\$340 - \$385	\$660-\$900
UNL	\$576 - \$648	\$576 - \$648	\$1,056 - \$1,176
UNMC	\$156	\$276 - \$360	\$840
UNK	\$128 - \$165	\$150-225	n/a
Creighton	\$341	\$375	n/a
University of Missouri – KC (CUMU Peer)	\$330 - \$435	\$506 - \$746	n/a
Group Averages	\$318	\$413	\$912
UNO's <u>highest</u> rates, compared to the <u>average</u> of the other institutions, are:	13% lower	9% lower	2% lower



SHORT-TERM PARKING OPTIONS

		<u>Annual</u>
.	Daily Virtual Permit	\$ 3-3.50
Permits	Hourly PSG and W. Garage Rate	\$ 1 w/ max \$ 4
	All Day in Lot T (lowest level)	\$ 5.00/day
in East Garage (Cash)	After 12:30 p.m. (all levels)	\$ 3.00/day



- 1. GUIDING PRINCIPLES & PARKING ADVISORY COMMITTEE
- 2. PARKING STALL INVENTORY & ANTICIPATED CHANGES
- 3. PARKING UTILIZATION
- 4. PARKING ADEQUACY
- 5. PARKING RATES
- 6. REMOTE PARKING PLAN FOR 2017-18 ACADEMIC YEAR
- 7. TRANSIT OPTIONS



REMOTE CAMPUS PARKING 2017-2018

Location:

- Parking lots on Center Campus, west of new UNO/Community Arena
- Access from new road (67th/68th Street) from Spring Street or from Mercy Road

Shuttles to Campus:

- One route to connect Lot 26 with both Scott and Dodge Campus
- Map on next slide

Hours:

• Shuttles will run 7am to 5pm, Monday through Friday

Security:

• Public Safety will monitor this lot and all other lots around Arena.

Permits:

• No permits will be required. This is a transition year, with no shuttle service in 2018-19.



- 1. GUIDING PRINCIPLES & PARKING ADVISORY COMMITTEE
- 2. PARKING STALL INVENTORY & ANTICIPATED CHANGES
- 3. PARKING UTILIZATION
- 4. PARKING ADEQUACY
- 5. PARKING RATES
- 6. REMOTE PARKING PLAN FOR 2015-16 ACADEMIC YEAR

7. TRANSIT OPTIONS



TRANSIT OPTIONS

- MavRide
 - Free Metro bus pass for all active faculty, staff and students
 - Any route, any time, 7 days per week
- RideShare on MavSYNC
 - Social rideshare program designed for UNO students and faculty/staff
 - Share rides will others who travel same route
 - Routine or one-time
 - Implementation August 2016
- Emergency Ride Home
 - Commuters can receive free ride home when unexpected emergencies occur
 - UNO contracting with local taxi services
 - Available to students, faculty and staff
- Zipcar
 - Car-sharing program (in place at UNO since 2013)
 - Great option for those that need to use a car on an infrequent basis
 - Starting in January 2015, Zipcar is available for UNO Department use



Office Hours: 8am to 5pm (M-F) Eppley Administration Building, Room 107

402-554-**PARK** (7275)

unoparking@unomaha.edu



@UNOParking



University of Nebraska at Omaha Parking



Unomaha.edu/parking